#### Valves and Valve systems



#### **Directional valves**

All *HF* directional valves are globe valves. Advantage of globe valve constructions compared to cartridge valves is that they are leakage free in the locking position. All directional valves (base and extension valves) are switched electro magnetically. These electromagnetic switches (coils) are also called valve solenoids.

#### Pressure control valve


All *HF* base valves systems (HF121, HF199, HF134) have pressure control valves included. Pressure control valves

- protect hydraulic systems from to high pressure
- limit pressure to adjustable level

Pressure control values are essential security measures for hydraulic systems. Pressure control values are set to 200 bar. On demand different settings can be made. Settings can be adjusted by customers as well.

#### **Check valves**

All HF valve systems (HF121, HF199, HF134) have leakage free check valves included. Check valves open oil flow only in one direction. They hold cylinders in position when under load. Check valves are essential security measures in mobile hydraulics.





### valve systems for single acting functions (base valve)



Type denomination HF21 Art.-Nr.: 4121 For one or several single acting functions (by using 3/2 directional valve HF36)

Type denomination HF199 Art.-Nr.: 4125 For several single acting functions (compact construction)

### 4/3 valve for double acting functions (base valve)



Type denomination HF127 Art.-Nr.: 4127

For one or several double acting functions, or for combined single and double acting functions (by using 3/2 directional valve HF36 (extension valve))



### 3/2 directional valve (extension valve)



Type denomination

HF136 (change over valve) Art.-Nr.: 4136

3/2 directional valve Extension valve for: HF21 (Art.-Nr. 4121) (single acting functions) HF34 (Art.-Nr.: 4134) (for double acting functions)

function	base valves	Extension valves
1 x single acting	HF21 (ArtNr.: 4121)	_
2 x single acting *	- FIFZT (ALL-NL. 4121)	1 x HF 36 (ArtNr.: 4136)
1x double acting	HF127 (ArtNr.: 4127)	_
1 x single acting 1 x double acting		1 x HF 36 (ArtNr.: 4136)
2 x double acting		2 x HF 36 (ArtNr.: 4136)
2 x single acting *	HF99 (ArtNr.: 4199)	—

Overview on valve combinations

\* Both signed valve system are used for several single acting function. Directional valve HF99 is a more compact construction. Use directional valves HF21 and HF36 in combination in order to upgrade existing power units.

### Valve-Solenoid (electro magnetic coil)



Type denomination

Valve-Solenoid electro magnetic coil 12HF15 24HF15

Art.-Nr.: 4112 (12 V) Art.-Nr.: 4124 (24 V) Compare: 12EM15 24EM15

03-03



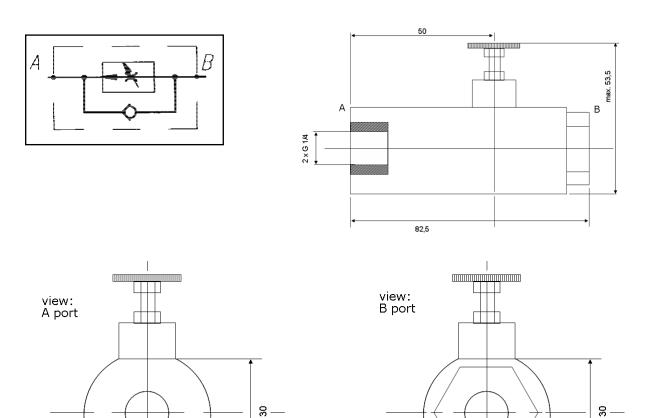
### HF45 - Flow control valve



### Type denomination

HF45 (flow valve) NA45 (replaces HF123) Art.-Nr.: 4145 For flow up to 10 l/min.

HF45c Art.-Nr.: 4145c for flow up to 30 l/min.





HF500 - valve for cylinder fitting



HF500-24

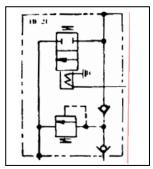
*HF500* – This valve includes a flow control valve.

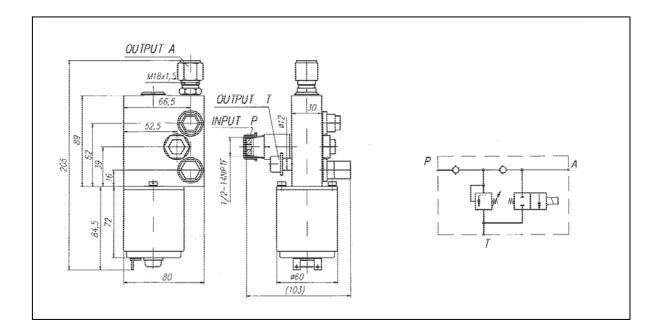


## **Technical drawing**

Type denomination HF21 Art.-Nr.: 4121 For one or several single acting functions

(by using 3/2 directional valve HF36)





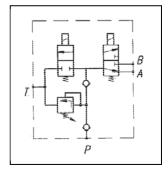
#### Mounting

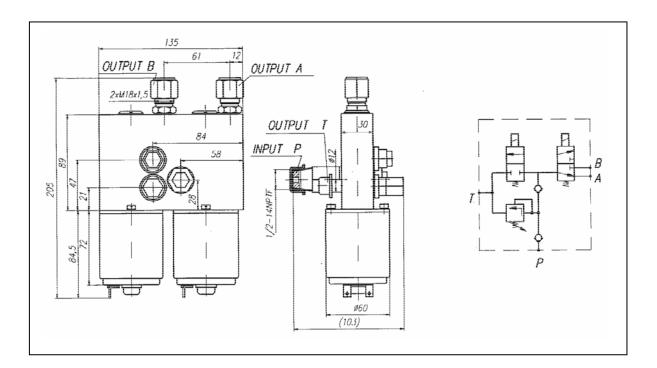
On pumps: On cylinders: 1/2"BSP screw thread 1/4"screw thread cutting ring prepared (pipe connection) pipe ø 12mm



## **Technical drawing**

Type denomination HF199 Art.-Nr.: 4199 For several single acting functions





#### Mounting

On pumps: On cylinders: 1/2"BSP screw thread 1/4"screw thread cutting ring prepared (pipe connection) pipe ø 12mm

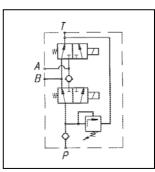


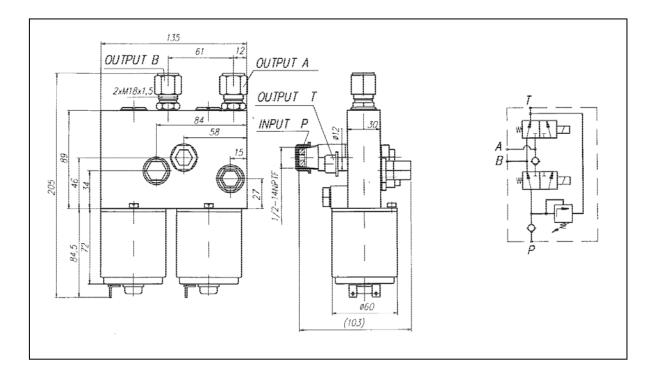
## **Technical drawing**

Type denomination

HF127 (4/3 directional valve) Art.-Nr.: 4127

For one or several double acting functions; or for combined single and double acting functions (by using 3/2 directional valve HF36 (extension valve))





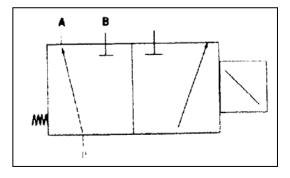
#### Mounting

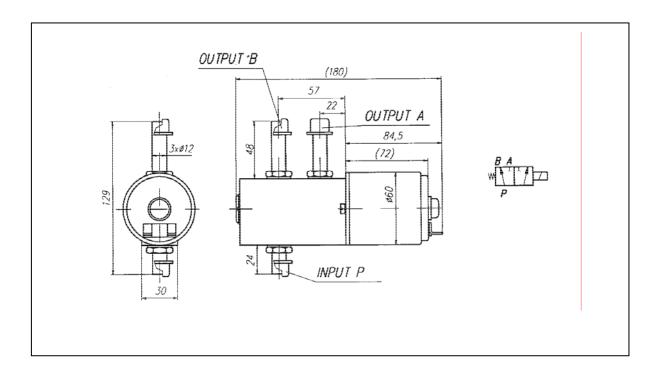
On pumps: On cylinders: 1/2"BSP screw thread 1/4"screw thread cutting ring prepared (pipe connection) pipe ø 12mm



# **Technical drawing**

Type denomination HF36 (3/2 directional valve) Art.-Nr.: 4136 Extension valve for HF21 and HF34





#### Mounting

On base valves: On cylinders: cutting ring (pipe) ø 12mm cutting ring (pipe) ø 12mm